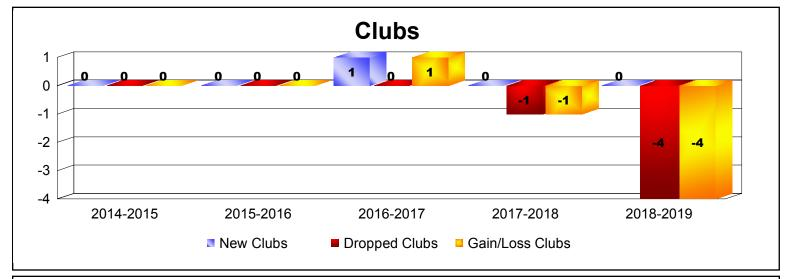
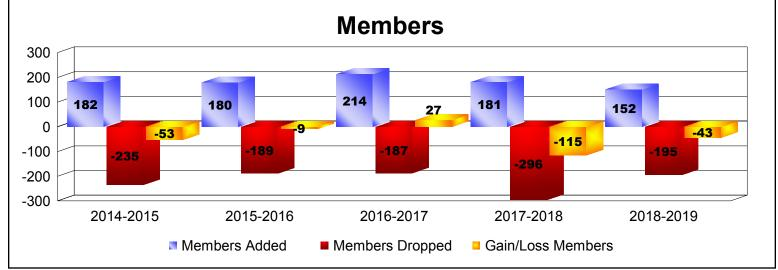
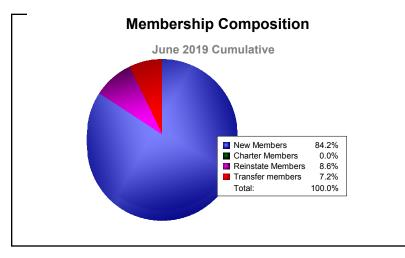
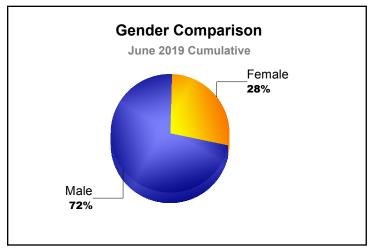
District 13 OH6 As of June 2019 Cumulative

Year	New Clubs	Dropped Clubs	Gain/ Loss Clubs	New Members	Charter Members	Reinstate Members	Transfer Members	Total Member Added	Total Members Dropped	Gain/ Loss Members
2014-2015	0	0	0	161	0	13	8	182	-235	-53
2015-2016	0	0	0	164	2	8	6	180	-189	-9
2016-2017	1	0	1	175	22	8	9	214	-187	27
2017-2018	0	-1	-1	148	7	7	19	181	-296	-115
2018-2019	0	-4	-4	128	0	13	11	152	-195	-43
Average	0	-1	-1	155	6	10	11	182	-220	-39









MBR0065 Page 1 of 1 10/3/2019 3:10:29PM